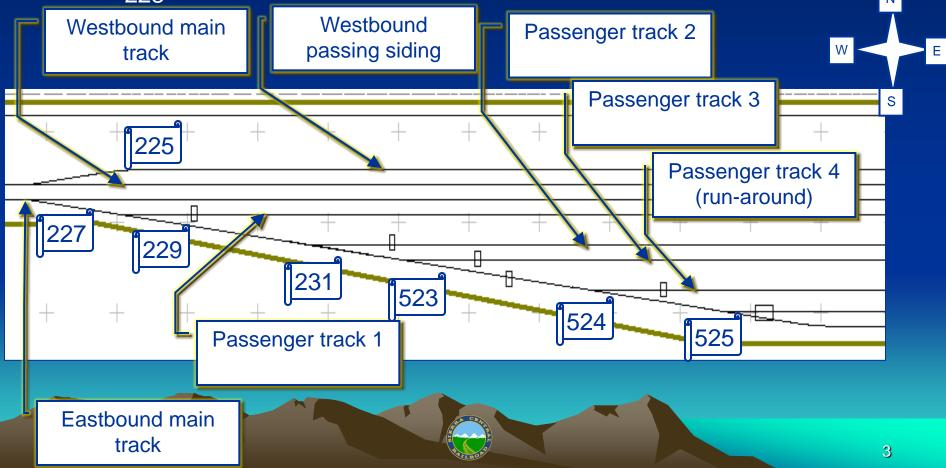
Sierra Central Railroad Operator Training

Sacramento Passenger Yard


• Training objectives

- Show proficiency using yard control panel
- Show understanding of mainlines versus sidings
- Identify west and east –bound mains
- Show understanding of how to arrive/depart trains with regards to Mikon and Sacramento crossovers
- Show how to log-on a departing train
- Show how to log-off a terminated train

- West yard limit
 - Switch 227 should be left thrown to main
 - Westbound departing trains will need to take the Mikon crossover switch 223

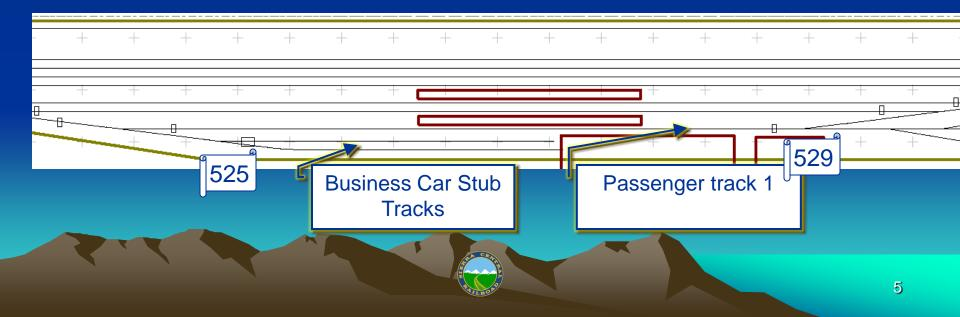


Sacramento Passenger Yard West Approach



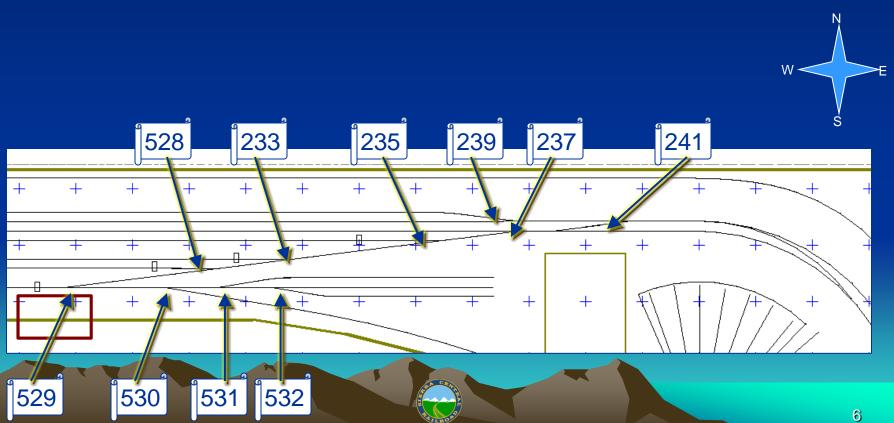
- Business Car tracks (2), switch 525
- Switch 529 to engine tracks
- Note: passenger track 4 is normally left open as run-around for engines

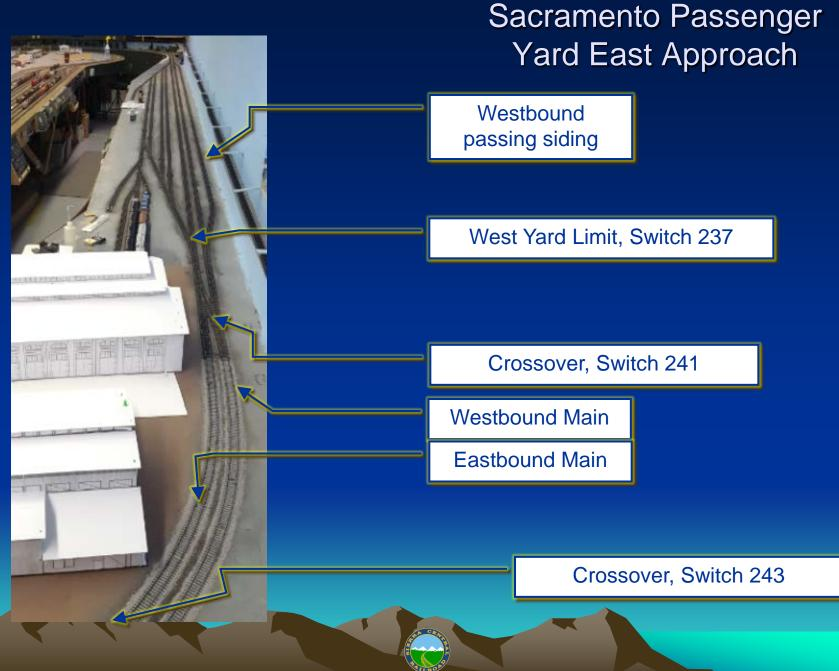




East yard limit

- Switch 237 should be left thrown to main
- Incoming westbound trains will need to cross over at switch 241





- Yard Control Panel
 - Lockout for
 - On/Off buttons
 - Switch position LED's

Yellow LED – lockout indication for yard limit switches 227, 237



On/Off buttons-if red LED is on, track is on

W

Switch position LED's highlight diverging route when selected