Prototypical Operations Sacramento Model Railroad Historical Society HO Standard Gauge Layout February 4th, 2012

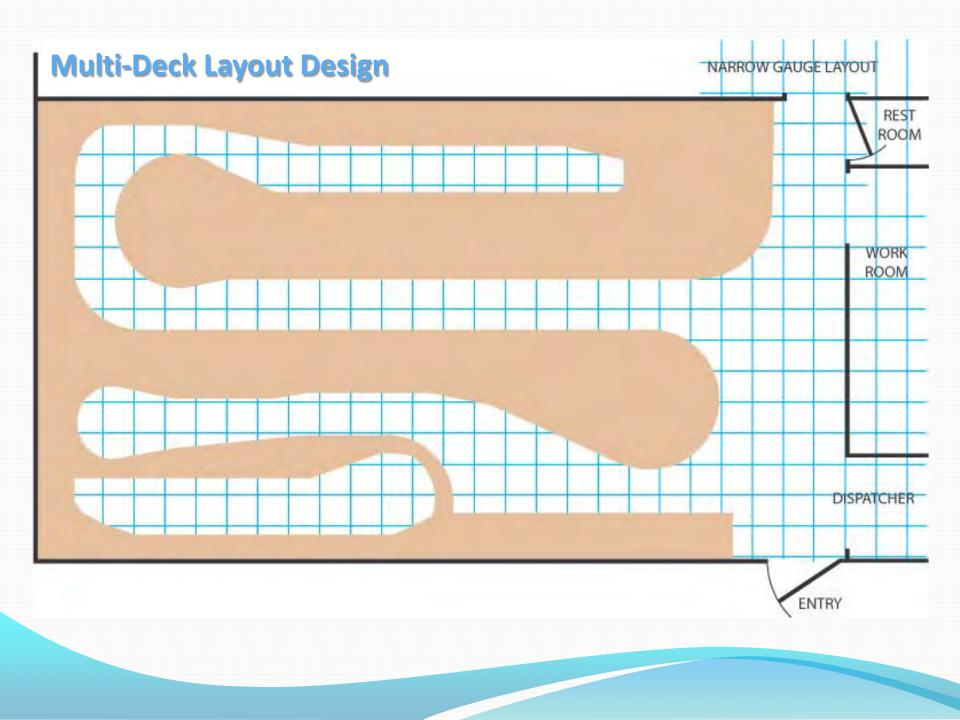
Proto Ops – Quick Guide

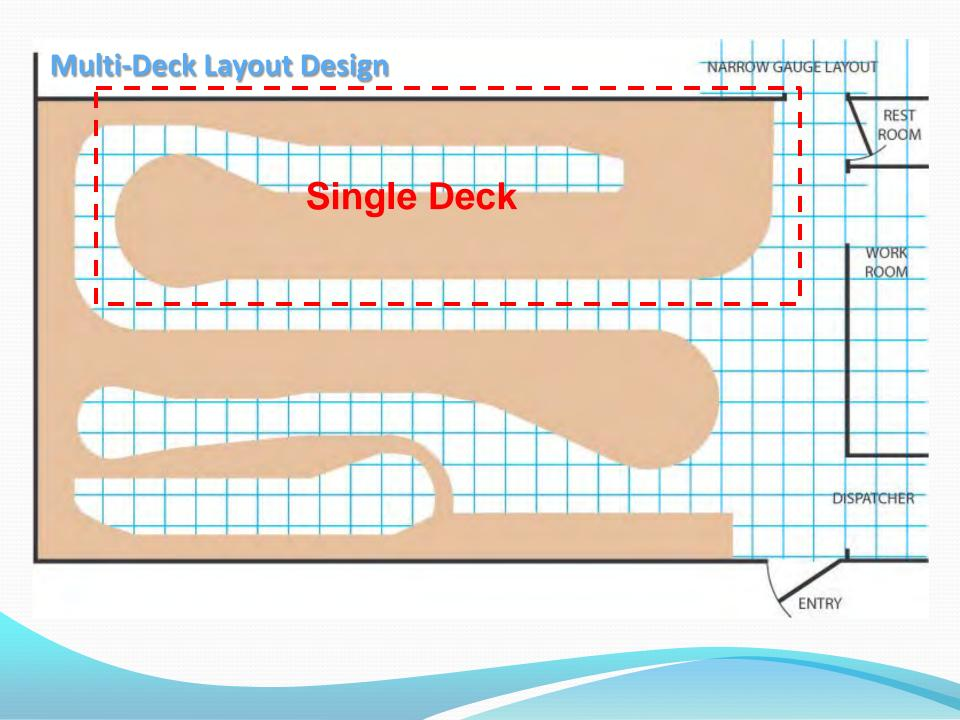
- HO Layout
- Locations along the Mainline
- Freight- Car Cards & Waybills
- Trains- Blue Cards & Engineers

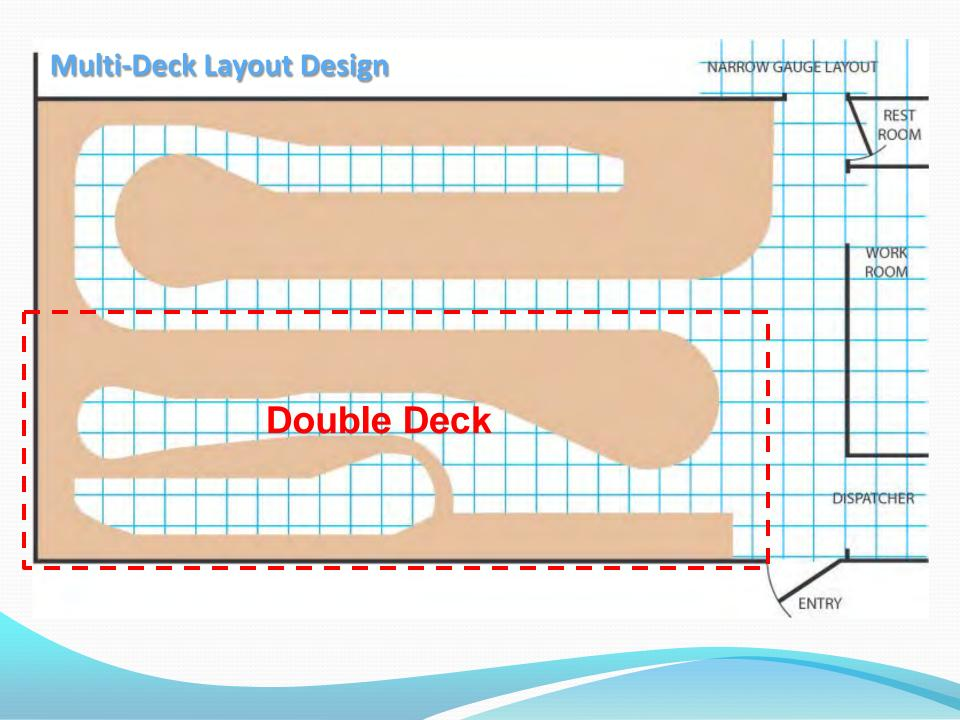


HO Layout Single Deck & Double Deck Upper Deck – Western Pacific Lower Deck- Southern Pacific DCC Control









Where the action is...



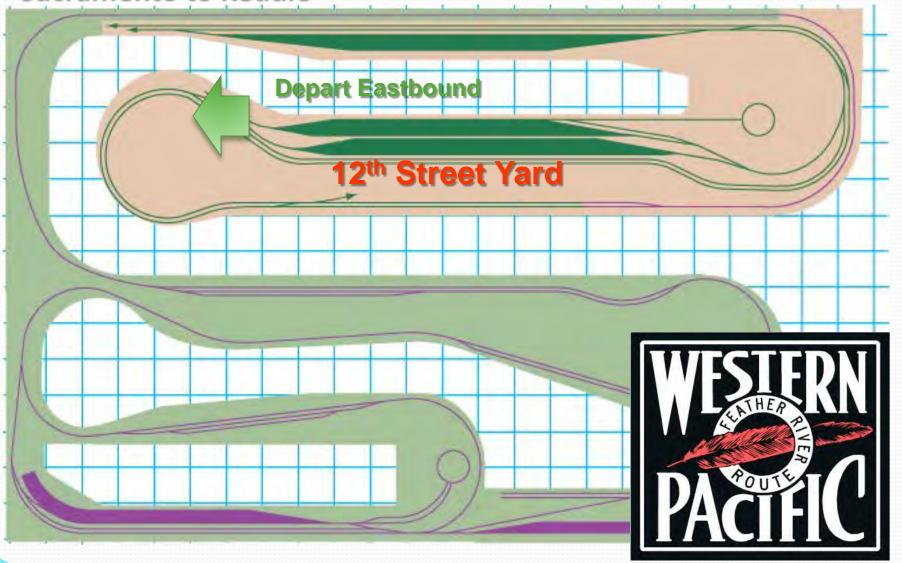
Sacramento to Oakland

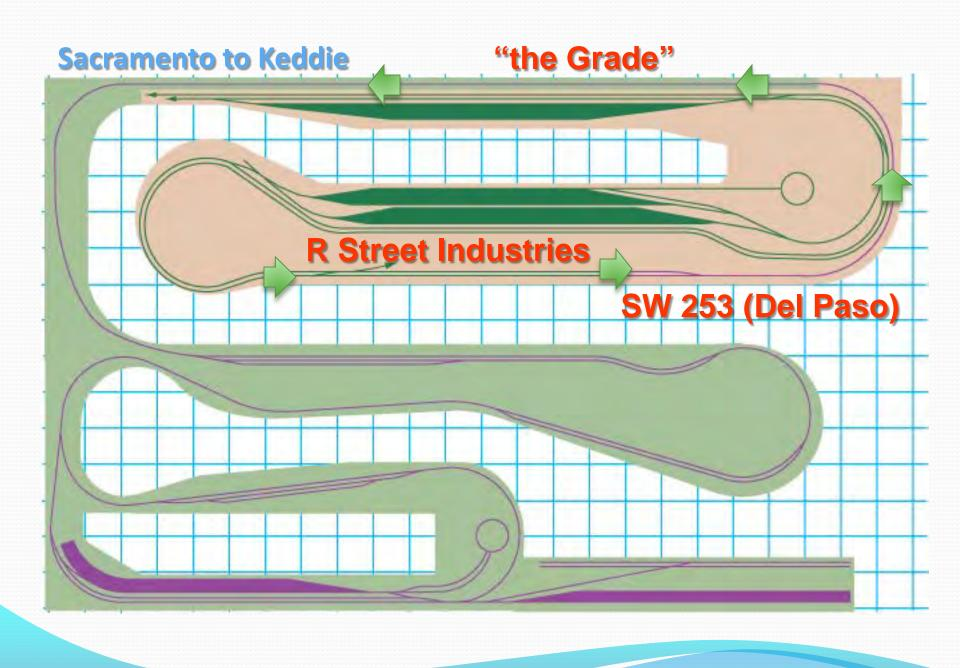


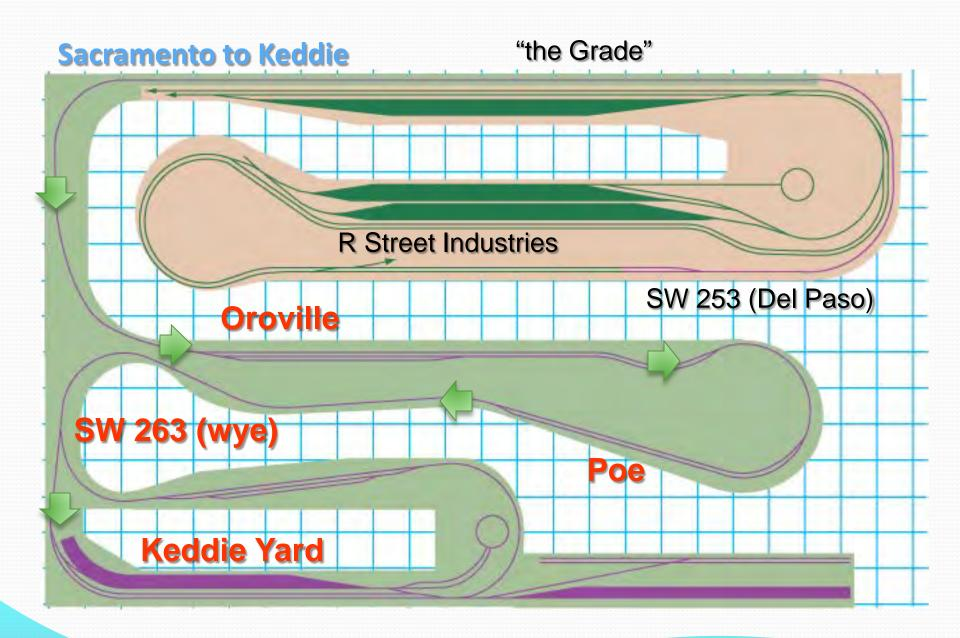


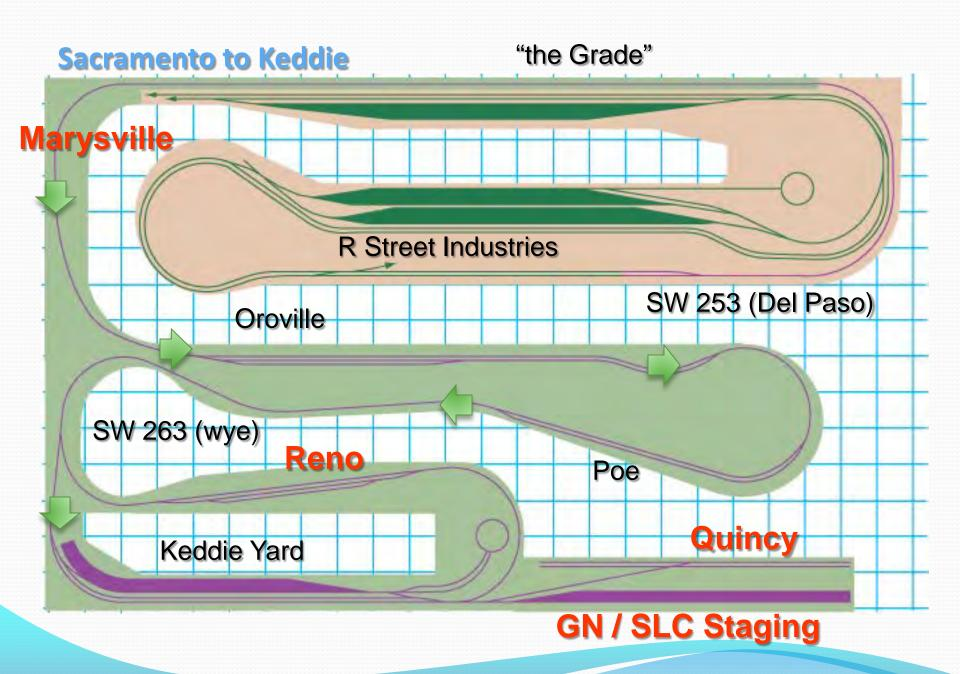


Sacramento to Keddie









The "Paperwork" Car Cards Waybills Train Cards



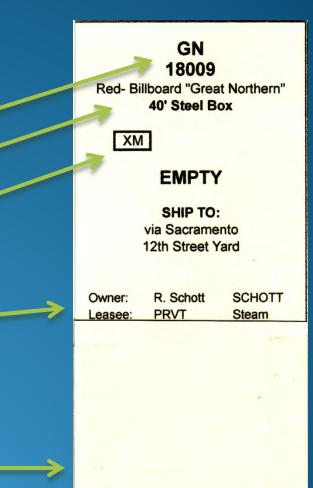
Car Card

Reporting marks

Description

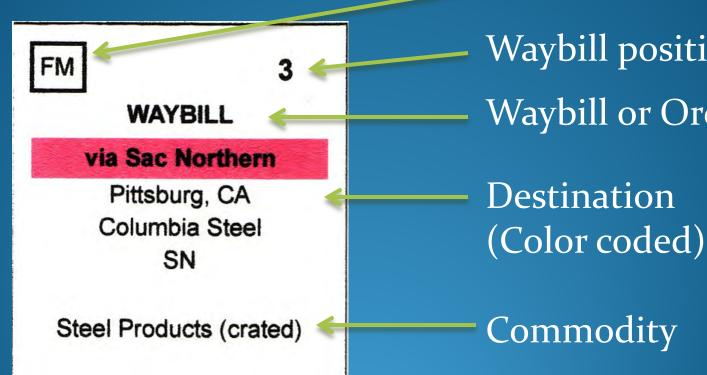
ARA Code

Owner info



Pocket

Waybills



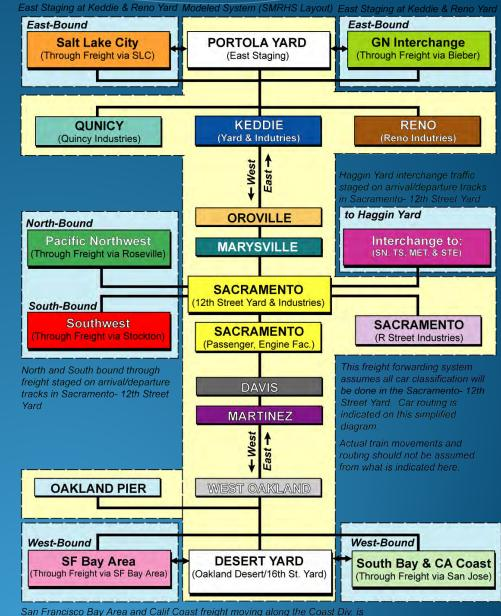
ARA Code Waybill position Waybill or Order Destination

System Schematic - Freight

OPERATIONS: WAYBILLS

Color Coding

All destinations for freight cars have a unique color.



considered West Staging and occurs at Desert/16th Street Yard, Oakland.

Waybills for Online Industries



 FM
 2

 WAYBILL

 to Sacramento


 12th Street Yard

 for classification

 Loaded

Yellow bar indicates delivery to online industry Double yellow means car is ready to be pulled from industry

Sort these cars:



FM EMPTY CA	1 R ORDER
via Sacra	amento
Quincy	
Sierra Pacific WP-C	
Lumber I	oading

	WP 53600 Black- 53' F	lat	
Ŀ	WAYBILL	2	
	to Sacramento 12th Street Yard		
	for classification		
(Loaded		т

Card Boxes

Freight cars at industries will have a Car Card near by.



Train Card

Train (name/number)

Crew Instructions

System Schematic



EAST

WEST

E TRACK

DOUBI

San Jose Extra

(Extra from Sacramento to San Jose. SA-SJ-X)

Coordinate with Dispatcher and Yardmaster for Dp time

Ask Sacramento's 12th Street Yardmaster for Loco and Train (obtain car cards).

Yardmaster may have you get power from the roundhouse.

Contact Dispatcher for train order prior to leaving Yard.

Depart 12th Street Yard westbound to Oakland.

Contact Oakland's Desert Yardmaster to accept San Jose Extra (give car cards).

Confirm train termination at Desert Yard with Dispatcher. Give blue train card to Ops Trainmaster

Important

The Car Cards move with the freight cars. Don't leave without your cards!



Loco Card

This card has lead unit information.

DCC codes for lighting and sound

Lead Loo DCC Add	dress: Santa	Fe 929 29
ATSF	929 (Number)	SL24 (Tyke)
ATSF	703	GP9

(other units in consist)

Features

- I Standard Functions
- 🖄 Sound
- □ See back

Standard Functions

- F0 Lights on/off
- F1 Bell
- F2 Whistle/horn

Owner: Bob Schott Certified: 1-12-2012 "Handle" to communicate with Dispatcher.

"Steal" this DCC address.

Bad Order

If a car is defective, fill out a Bad Order and remove the car from the layout.

BAD ORDER Reporting Marks RR: No: Performance Derails often De-couples often Leans to one side Excessive wobble Couplers Missing/Broken Too high or low Pin adjustment Missing spring Wheels/Trucks Missing/Broken Out of guage Truck won't turn **Dirty wheels**

Front

BAD ORDER

Misc.

Loose weight
Detached parts
Loose detail
No owner ID
No detection resistor

Other (describe)

Issued by:	
Date:	



Very Important People:

- **Trainmaster**: He assigns jobs, calls crews, gives out blue train cards, and answers questions on "Proto Ops".
- **Dispatcher**: The only person to grant authority (give permission) to move along the mainline.
- Pilot: Assists new operators in their jobs.